Statistics

1953

2003

in focus

.

POPULATION AND SOCIAL CONDITIONS

THEME 3 - 10/2003

Contents

Among the Member States and the Candidate Countries, statutory minimum wages in January 2003 varied between 56 and 1369 euro per month1

The proportion of full-time employees earning the minimum wage varies considerably between the Member States and is consistently higher for females

Summary of statutory national minimum wages in the European Union and the USA..5



Manuscript completed on: 31/03/2003 ISSN 1024-4352 Catalogue number: KS-NK-03-010-EN-N © European Communities, 2003

MINIMUM WAGES

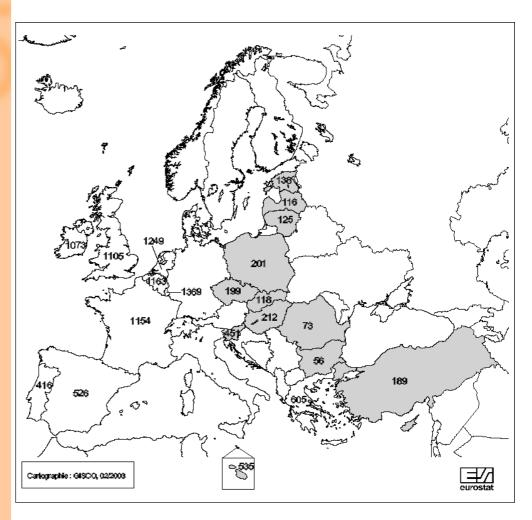
EU Member States and Candidate Countries, January 2003

•••••

Richard Clare & Anne Paternoster

This article presents data on statutory national minimum wages in the Member States of the European Union (MS) and in the Candidate Countries (CC). There is a national minimum wage in 9 of the 15 Member States (Belgium, Greece, Spain, France, Ireland, Luxembourg, the Netherlands, Portugal and the United Kingdom) and in 12 of the 13 Candidate Countries (Bulgaria, the Czech Republic, Estonia, Hungary, Lithuania, Latvia, Malta, Poland, Romania, Slovenia, the Slovak Republic and Turkey). See the Summaries of the statutory national minimum wages in the countries, together with the Methodological Notes.

Among the Member States and the Candidate Countries, statutory minimum wages in January 2003 varied between 56 and 1369 euro per month



Monthly minimum wages, in euro, in the EU Member States and the Candidate Countries, January 2003 Figure 1 shows the level of the monthly minimum wage for full-time workers in each of the EU Member States and Candidate Countries on 1 January 2003. The minimum wage per month ranged from 56 euro (Bulgaria) to 1369 euro (Luxembourg).

The EU Member States

On 1 January 2003, three Member States (Portugal, Greece and Spain) had monthly minimum wages between 416 and 605 euro. In the other six Member States (Ireland, the United Kingdom, France, Belgium, the Netherlands and Luxembourg) minimum wages were all in excess of 1000 euro per month, ranging from 1073 euro (Ireland) to 1369 euro (Luxembourg). In the United States, the Federal minimum wage is 877 euro, though a number of individual States have a higher minimum wage.

The Candidate Countries

In January 2003, two Candidate Countries (Slovenia and Malta) had national minimum wages which, broadly speaking, were at the same level as those in Portugal and Spain, respectively. The monthly minimum wage in Slovenia was 451 euro and 535 euro in Malta. In contrast, in the other ten Candidate Countries, the monthly minimum wage ranged from 56 euro (Bulgaria) to 212 euro (Hungary).

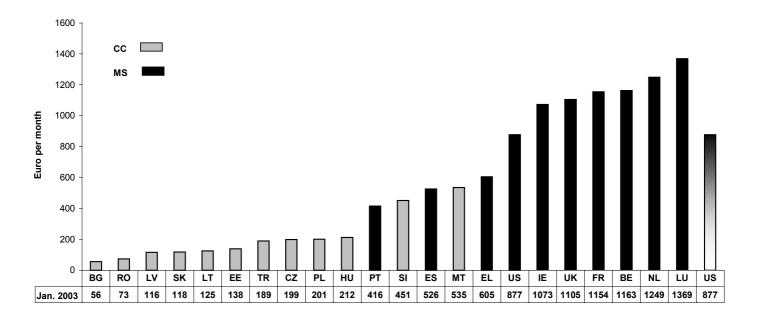


Figure 1: Monthly minimum wages, in euro, in the EU Member States and the Candidate Countries, January 2003



Applying Purchasing Power Parities considerably reduces differences in the levels of minimum wages between the Countries

Figure 2 compares the minimum wages after removing the effect of price level differences by applying Purchasing Power Parities (PPPs) for households' final consumption expenditure. PPPs convert the minimum wage expressed in national currencies into an artificial common currency unit that is called Purchasing Power Standard (PPS). See the Methodological Notes for more background.

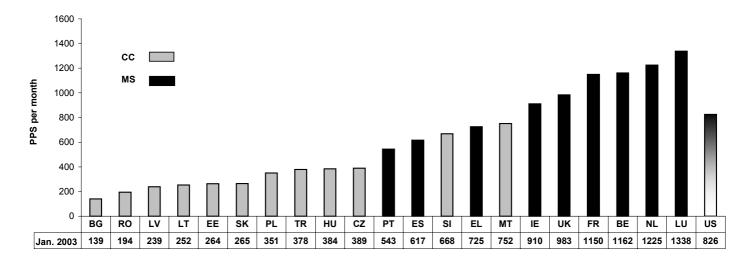


Figure 2: Monthly minimum wages in Purchasing Power Standard (PPS), January 2003

Compared with the ranking of minimum wages in euro per month in Figure 1, the ranking of the countries is not dramatically affected when monthly minimum wages are expressed in PPS. In Figure 2, the ranking among the EU Member States remains unchanged. Among the Candidate Countries, the ranking is affected, but the relative position of the countries only changes by two places at most. For example, the PPP-adjusted figures for the Czech and Slovak Republics show an increase of two places compared to Figure 1, while Poland falls two places. However, none of these changes are statistically significant. As in Figure 1, the monthly minimum wages shown in Figure 2 for Malta and Slovenia are notably higher than in the other Candidate Countries. Indeed, in Figure 2, Malta is ranked higher than Greece and Slovenia is ranked higher than Spain.

While the changes in the country rankings between Figures 1 and 2 are not very marked, differences in the levels of the monthly minimum wages are markedly reduced when expressed in PPS, rather than euro. In particular, removing differences in price levels between the countries has the effect of increasing the minimum wage in all the Candidate Countries and three Member States (Portugal, Spain and Greece). In the other six Member States, the effect of applying PPPs is to reduce their minimum wage levels. Among the nine Member States, the minimum wage in euro (Figure 1) ranges from 416 to 1369 euro, which represents a factor of 3.3; in contrast, the minimum wage in PPS (Figure 2) extends between 543 and 1338, a factor of 2.5. More notably, among the Candidate Countries, the minimum wage in euro varies from 56 to 535 euro, or a factor of 10.5, whereas in PPS the corresponding factor is 5.9.



The proportion of full-time employees earning the minimum wage varies considerably between the Member States and is consistently higher for females

As Figure 3 shows, the percentage of full-time employees with earnings at the minimum wage level is markedly different between the countries. In Spain, the UK, the Netherlands and Ireland, the percentage of employees on the minimum wage lies between 0.9 and 2.2%. In the US, the figure is 1.5% (see footnote to Figure 3). In contrast, the percentage in Portugal is 4.0%, in France 13.9% and in Luxembourg 15.5%. In the case of France and Luxembourg, the percentages include part-time as well as full-time employees, though the inclusion of part-timers is not thought to have much impact on the overall figure. The percentages relate to the year 2001. No data is presently available for Belgium and Greece, nor for the Candidate Countries.

The percentage of females on the minimum wage is consistently higher than the corresponding percentage for males. The ratio differs somewhat between countries, but broadly speaking, the female percentage is twice that of males.

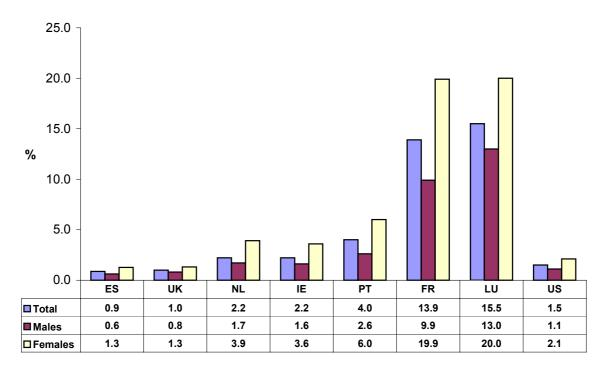


Figure 3: Proportion of full-time employees on the minimum wage

US: The % of full-time hourly-paid workers, excluding salaried employees and other non-hourly workers with earnings on or below the Federal minimum wage.



Summary of statutory national minimum wages in the European Union and the USA (Situation as at 1 January 2003)

Date of introduction	B 1975	EL 1991	E 1980	F 1970	IRL 2000	L 1973	NL 1969	P 1974	UK 1999	US 1938
Coverage	Private sector employees aged 21 or over	All employees aged 19 or over (for non- manual workers) 18 or over (for manual workers)	All employees irrespective of age	All employees aged 18 or over	Experienced adult employees (2)	All employees aged 18 or over	All employees aged 23 or over	All employees irrespective of age	All employees aged 18 or over	Employees of private enterprises with business > \$500,000 a year, or in smaller firms engaged in interstate commerce, or in federal, state or local government.
Method of fixing	Negotiation by social partners	Annual negotiation by social partners	Set by government	Set by government	Set by government following recommendations of social partners or Labour court	Set by government	t Set by governmen		Set by government following recommendations of social partners	Set by government
Method of updating	Automatic indexation + periodic review	Annually according to government forecasts of inflation	Annually according to government forecasts of inflation	Automatic indexation + annual review	Set by government following recommendations of social partners or Labour court	Automatic indexation + periodic review	Twice a year	Annually according to government forecasts of inflation	Set by government following recommendations of social partners	Periodic review
Type of rate	Monthly	Monthly for non- manual workers; daily for manual workers	Monthly and daily	Hourly	Hourly	Monthly	Monthly	Monthly	Hourly	Hourly
Statutory level in	EUR/mth	EUR/mth (3)	EUR/mth	EUR/hr	EUR/hr	EUR/mth	EUR/mth	EUR/mth	GBP/hr (5)	US \$/hr (6)
national currency (1)	1163	518.3 EUR per day (4) 23.23	451.2 EUR per day 15.04	6.830	6.350	1368.7	1249.20	356.60	4.2	5.15
In force since	1.2.2002	1.7.2001	1.1.2003	1.7.2002	1.10.2002	1.1.2003	1.1.2003	1.1.2003	1.10.2002	1.9.1997

(1) Rate applied to employees over a certain age (indicated above under "coverage"). For certain countries, as for the Netherlands, different minimum wage rates apply for young persons.

(2) Employees who are (i) aged under 18, or (ii) first-time job entrants, or (iii) undergoing structured training can be paid specified rates below the national minimum wage.

(3) Non-manual workers

(4) Manual workers

(5) Workers aged 22 or more

(6) Employees under 20 years of age can be paid a subminimum wage of \$4.25 an hour during their first 90 consecutive days of employment with an employer.

Summary of statutory national minimum wages in the Candidate Countries (Situation as at 1 January 2003)												
	BG	cz	EE	HU	LT	LV	МТ	PL	RO	SI	SK	TR
Year of introduction	1990	1991	1991	1988	1991	1991	1974	2003	1990	1995	1991	1936
Coverage	All employees	All employees	All employees	All employees	All employees	All employees	All employees	All employees	All employees irrespective of age	All employees	All employees aged 16 or over	All employees aged 16 or over
Method of fixing	Set by government following recommendations of social partners and taking into account the state budget restrictions	Set by government following negotiations by social partners	Set by government	Set by government following recommendations of social partners	Set by government	Set by government following recommendations of social partners	Set by government	Set by government following negotiations by social partners	Set by government after consultations with social partners	following	Set by government following recommendations of social partners	Set by the Minimum Wage Fixing Committee consisting of government, employee and employer's representatives.
Method of updating	Set by government following recommendations of social partners and taking into account the state budget restrictions	Set by government usually once a year	Set by government following recommendation of social partners	Set by government following recommendations of social partners	Set by government following recommendations of responsible institutions	Set by government following recommendations of social partners	Automatic indexation	From 2003, indexation can occur up to twice a year, depending on the rate of inflation	after consultations with social partners	is adjusted regularly	Set by government following recommendations of social partners - annual update	Usually every year (at least every 2 years).
Type of rate	Monthly and hourly	Monthly and hourly	Monthly and hourly	Monthly	Monthly and hourly	Monthly and hourly	Monthly	Monthly	Monthly	Monthly	Monthly and hourly	Monthly
Statutory level in national currency	BGN per month 110	CZK per month 6200	EEK per month 2160	HUF per month 50000	LT per month 430	LVL per month 70	MTL per month 222.46	PLN per month 800	ROL per month 2,500,000	SIT per month 103643	SKK per month 4920	TRL per month 306000000
In force since	1.10.2001	1.01.2003	1.01.2003	1.1.2002	1.6.1998	1.1.2003	1.1.2002	1.1.2003	1.01.2003	1.12.2002	1.04.2002	1.01.2003

6

> ESSENTIAL INFORMATION - METHODOLOGICAL NOTES

National Monthly Minimum Wages, in Euro

The national minimum wages featured in Figure 1 mostly apply to the majority of full-time employees in each country. Other minimum wages can apply for certain groups taking into account the employee's age, length of service, skills or the physical and mental capabilities of the employee or the economic conditions affecting the firm. In Greece, the minimum wage in Figure 1 applies to non-manual workers; a different rate applies for manual workers.

Figure 1 relates to gross minimum wages, that is, before the deduction of income tax and social security contributions. Such deductions vary between the countries. A comparison based on the net wage can affect the relative position of the countries, depending on the family situation assumed.

For most countries, the national minimum wage is agreed in terms of a monthly rate. For some countries, (eg France, Ireland, the United Kingdom, the United States of America), the national minimum wage is fixed at an hourly rate. For purposes of comparison, the hourly rates for these countries has been converted to a monthly rate, using the following factors:

- for France: 169 hours per month;
- for Ireland and the United Kingdom: 39 hours x 52 weeks divided by 12;
- for the United States of America: 40 hours x 52 weeks divided by 12.

In addition, when the minimum wage is paid more than 12 months per year (as in Spain, Portugal and Greece where it is paid for 14 months a year), data have been adjusted to take these payments into account.

In Figure 1, the minimum wages as at 1 January 2003 are given in euro. For the non-euro zone countries (the UK, the US and the Candidate Countries) the minimum wages in their national currencies was converted into euro by applying the exchange rates shown in the table below (for each country, the monthly average in December 2002 was used).

Purchasing Power Parities (PPPs) and Purchasing Power Standard (PPS)

The minimum wages in Figure 1 reflect, among other things, differences in price levels between the countries, so special conversion rates called Purchasing Power Parities (PPPs) were used to remove the effect of price level differences. In particular, PPPs for household final consumption expenditure in each country were used to convert the monthly minimum wages expressed in the national currencies to an artificial common currency called Purchasing Power Standard (PPS). The resulting minimum wages in Figure 2, expressed in PPS, effectively show the purchasing power of the national minimum wage in each country for household final consumption expenditure. The PPPs used, which are forecasts for the year 2002, are shown in the following table.

Country code	Euro exchange rate (December 2002)	PPP (2002 average)	
Bulgaria (BG)	1.95	0.79	
Czech Republic (CZ)	31.19	15.93	
Estonia (EE)	15.65	8.20	
Hungary (HU)	236.07	130.21	
Latvia (LV)	0.60	0.29	
Lithuania (LT)	3.45	1.70	
Malta (MT)	0.42	0.30	
Poland (PL)	3.99	2.28	
Romania (RO)	34,251	12,863	
Slovak Republic (SK)	41.75	18.56	
Slovenia (SI)	230.02	155.21	
Turkey (TR)	1,619,050	808,678	
Belgium (BE)		1.00	
Greece (EL)		0.83	
Spain (ES)		0.85	
France (FR)		1.00	
Ireland (IE)		1.18	
Luxembourg (LU)		1.02	
Netherlands (NL)		1.02	
Portugal (PT)		0.77	
United Kingdom (UK)	0.64	0.72	
United States of America (US)	1.02	1.08	



Further information:

Reference publications

 Title
 Minimum Wages in the European Union, 2002 (Statistics in focus)

 Catalogue No
 KS-NK-02-005-EN-N

 Title
 Purchasing Power Parities and related economic for EU, Acceding and Candidate Countries and EFTA

 Final results for 2000 and preliminary results for 2001 (Statistics in focus)

 Catalogue No
 KS-NJ-02-056-EN-N

Databases

NewCronos, Domain: MINWAGES

To obtain information or to order publications, databases and special sets of data, please contact the Data Shop network:

	•	· •			•
BELGIQUE/BELGIË	DANMARK	DEUTSCHLAND	ESPAÑA	FRANCE	ITALIA – Roma
Eurostat Data Shop Bruxelles/Brussel Planistat Belgique Rue du Commerce 124 Handelsstraat 124 B-1000 BRUXELLES / BRUSSEL Tel. (32-2) 234 67 50 Fax (32-2) 234 67 51 E-mail: datashop@planistat.be URL: http://www.datashop.org/	DANMARKS STATISTIK Bibliotek og Information Eurostat Data Shop Søjregade 11 DK-2100 KØBENHAVN Ø Tff. (45) 39 17 30 30 Fax (45) 39 17 30 03 E-mail: <u>bib@dst dk</u> URL:: http://www.dst.dk/bibliotek	STATISTISCHES BUNDESAMT Eurostat Data Shop Berlin Otto-Braun-Straße 70-72 (Eingang: Karl-Marx-Allee) D-10178 BERLIN Tel. (49) 1888-644 94 27/28 (49) 611 75 94 27 Fax (49) 1888-644 94 30 E-Mail: datashop@destatis.de URL:http://www.eu-datashop.de/	INE Eurostat Data Shop Paseo de la Castellana, 183 Despacho 011B Entrada por Estébanez Calderón E-28046 MADRID Tel. (34) 915 839 167/ 915 839 500 Fax (34) 915 830 357 E-mail: datashop eurostat@ine.es URL: http://www.ine.es/prodyser/datashop/ index.html	INSEE Info Service Eurostat Data Shop 195, rue de Bercy Tour Gamma A F-75582 PARIS CEDEX 12 Tél. (33) 1 53 17 88 44 Fax (33) 1 53 17 88 22 E-mail: datashop@insee.fr	ISTAT Centro di Informazione Statistica Sede di Roma, Eurostat Data Shop Via Cesare Balbo, 11a I-00184 ROMA Tel. (39) 06 46 73 32 28 Fax (39) 06 46 73 31 01/07 E-maii: datashop@istat.it URL: http://www.istat.it/Prodotti- e/Allegati/Eurostatdatashop.html
ITALIA – Milano	LUXEMBOURG	NEDERLAND	NORGE	PORTUGAL	SCHWEIZ/SUISSE/SVIZZERA
ISTAT Ufficio Regionale per la Lombardia Eurostat Data Shop Via Fieno 3 I-20123 MILANO Tel. (39) 02 80 61 32 400 Fax (39) 02 80 61 32 304 E-mail: mileuro@tin.it URL: http://www.istat.it/Prodotti- e/Allegati/Eurostat/datashop.html	Eurostat Data Shop Luxembourg 46A, avenue J.F. Kennedy BP 1452 L-1014 LUXEMBOURG Tél. (352) 43 35-2251 Fax (352) 43 35-2221 E-mail: dslx@eurostat.datashop.lu URL: http://www.datashop.org/	Centraal Bureau voor de Statistiek Eurostat Data Shop-Voorburg Postbus 4000 2270 JM VOORBURG Nederland Tel. (31-70) 337 49 00 Fax (31-70) 337 59 84 E-mail: datashop@cbs.nl URL: www.cbs.nl/eurodatashop	Statistics Norway Library and Information Centre Eurostat Data Shop Kongens gate 6 Boks 8131 Dep. N-0033 OSLO Tel. (47) 21 09 46 42/43 Fax (47) 21 09 45 04 E-mail: Datashop@ssb.no URL: http://www.ssb.no/biblioteket/datashop/	Eurostat Data Shop Lisboa INE/Serviço de Difusão Av. António José de Almeida, 2 P-1000-043 LISBOA Tel. (351) 21 842 61 00 Fax (351) 21 842 63 64 E-mail: data.shop@ine.pt	Statistisches Amt des Kantons Zürich, Eurostat Data Shop Bleicherweg 5 CH-8090 Zürich Tel. (41) 1 225 12 12 Fax (41) 1 225 12 99 E-mail: datashop@statistik.zh.ch URL: http://www.statistik.zh.ch
SUOMI/FINLAND	SVERIGE	UNITED KINGDOM	UNITED STATES OF AMERICA		
STATISTICS FINLAND Eurostat Data Shop Helsinki Tilastokirjasto PL 28 FIN-00022 Tilastokeskus Työpajakatu 13 B, 2. kerros, Helsinki P. (358-9) 17 34 22 21 F. (358-9) 17 34 22 21 Sähköposi: Ladashop@slat.fi URL: http://tilastokeskus.fi/tk/kk/datashop/	STATISTICS SWEDEN Information service Eurostat Data Shop Karlavägen 100 - Box 24 300 S-104 51 STOCKHOLM Thr (46-8) 50 69 48 01 Fax (46-8) 50 69 48 99 E-post: infoservice@scb.se URL:http://www.scb.se/tjanster/datasho p/datashop.asp	Eurostat Data Shop Office for National Statistics Room 1.015 Cardiff Road Newport NP10 8XG South Wales United Kingdom Tel. (44-1633) 81 33 69 Fax (44-1633) 81 33 33 E-mail: eurostat.datashop@ons.gov.uk	HAVER ANALYTICS Eurostat Data Shop 60 East 42nd Street Suite 3310 NEW YORK, NY 10165 USA Tel. (1-212) 986 93 00 Fax (1-212) 986 69 81 E-mail: eurodata@haver.com URL: http://www.haver.com/		

Media Support Eurostat (for professional journalists only): Bech Building Office A4/017 • L-2920 Luxembourg • Tel. (352) 4301 33408 • Fax (352) 4301 35349 • e-mail: eurostat-mediasupport@cec.eu.int

For information on methodology

Richard Clare, Eurostat/E1, L-2920 Luxembourg, Tel. (352) 4301 32730, Fax (352) 4301 33649, E-mail: Richard.Clare@cec.eu.int Anne Paternoster, Eurostat/E1, L-2920 Luxembourg, Tel. (352) 4301 33956, Fax (352) 4301 33649, E-mail: Anne.Paternoster@cec.eu.int ORIGINAL: English

Please visit our web site at www.europa.eu.int/comm/eurostat/ for further information!

A list of worldwide sales outlets is available at the Office for Official Publications of the European Communities.

2 rue Mercier – L-2985 Luxembourg Tel. (352) 2929 42118 Fax (352) 2929 42709 URL: http://publications.eu.int E-mail: info-info-opoce@cec.eu.int BELGIQUE/BELGIË – DANMARK – DEUTSCHLAND – GREECE/ELLADA – ESPAÑA – FRANCE – IRELAND – ITALIA – LUXEMBOURG – NEDERLAND – ÖSTERREICH PORTUGAL – SUOMI/FINLAND – SVERIGE – UNITED KINGDOM – ÍSLAND – NORGE – SCHWEIZ/SUISSE/SVIZZERA – BALGARIJA – CESKÁ REPUBLIKA – CYPRUS EESTI – HRVATSKA – MAGYARORSZÁG – MALTA – POLSKA – ROMÂNIA – RUSSIA – SLOVAKIA – SLOVENIA – TÜRKIYE – AUSTRALIA – CANADA – EGYPT – INDIA ISRAËL – JAPAN – MALAYSIA – PHILIPPINES – SOUTH KOREA – THAILAND – UNITED STATES OF AMERICA

Order form

I would like to subscribe to Statistics in focus (from 1.1.2003 to 31.12.2003): (for the Data Shop and sales office addresses see above)

All 9 themes (approximately 200 issues)

Paper: EUR 240

Language required: DE DE EN D FR

Statistics in focus can be downloaded (pdf file) free of charge from the Eurostat web site. You only need to register. For other solutions, contact your Data Shop.

- Please send me a free copy of 'Eurostat mini-guide' (catalogue containing a selection of Eurostat products and services)
 Language required: D DE DE R
- I would like a free subscription to 'Statistical References', the information letter on Eurostat products and services
 Language required: DE DE R FR

Mr (Please use block capitals)	🗖 Ms				
Surname:	Forename:				
	Department:				
Function:					
Address:					
Post code:	_ Town:				
Country:					
	_ Fax:				
E-mail:					
Payment on receipt of invoice,	preferably by:				
Bank transfer					
Visa Eurocard					
Card No:	Expires on:/				
Please confirm your intra-Community VAT number: If no number is entered, VAT will be automatically applied. Subsequent reimbursement will not be possible.					