

# Asylum applicants and first instance decisions on asylum applications in second quarter 2010

Around 15 000 fewer asylum applicants registered in the EU27 during the first half of 2010 compared to the same period in 2009

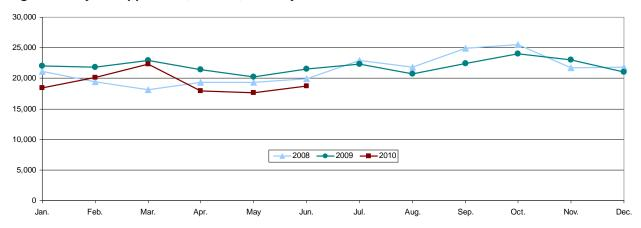


Figure 1: Asylum applicants, EU-27<sup>1)</sup>, January 2008 – June 2010

1) EU-27 aggregate includes data for CY relating to applications instead of applicants from January 2008 to December 2009, and data for UK referring only to new asylum applicants from January 2008 to December 2008. Source: Eurostat (migr\_asyappctzm)

Compared to Q2 2009, the number of applicants increased in Denmark, Belgium, Sweden, France and Germany

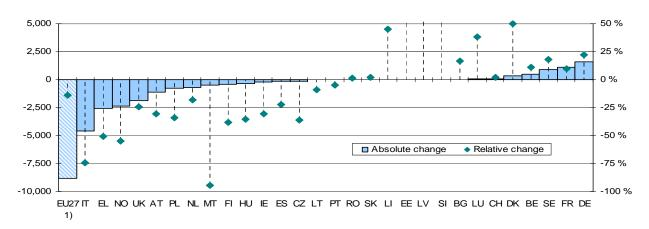


Figure 2: Asylum applicants, absolute and relative change between Q2 2010 and Q2 2009

1) EU-27 aggregate includes data for CY relating to applications instead of applicants for Q2 2009. Source: Eurostat (<u>migr\_asyappctzm</u>)



Table 1: Asylum applicants (including new asylum applicants), Q2/09-Q2/10 (rounded figures)

	r Last 12 months	0 248,770	5 24,015	0 940	0 1,000	5 4,365	5 35,540	0 50	0 2,205	0 10,850	5 2,570	0 49,785	5 10,955		0 80	0 435	595	5 3,800	0 1,250	5 15,675	0 13,350	0 10,050	5 130	0 910	5 190	0///	3,965	5 27,875	5 24,865		5 325	0 13,470	14 720
	Applicants per million inhabitants <sup>1)</sup>	110	455	30	20	195	105	10	110	220	15	190	25	775	10	30	275	65	20	185	310	40		10	25	30	120	635	95		445	400	450
	AprJun. 2010	54,345	4,905	215	220	1,085	8,770	15	495	2,505	580	12,185	1,610	620	20	95	135	650	30	3,095	2,585	1,520	40	250	50	175	630	5,945	5,925		15	1,950	3 5 1 5
Q2 2010	Jun.	18,740	1,800	85	65	320	3,260	0	155	1,010	200	4,075	440	235	5	30	45	185	0	1,085	910	530	15	60	20	55	205	1,910	2,035		5	715	1 260
	May.	17,620	1,595	55	80	390	2,660	5	180	840	180	3,985	615	210	5	50	45	220	15	890	915	485	15	115	25	70	200	1,875	1,890		5	670	1 080
	Apr.	17,985	1,510	75	75	370	2,850	5	160	660	200	4,125	555	175	10	15	45	240	10	1,120	760	500	10	70	5	50	225	2,155	2,005		5	565	1 175
	Mar.	22,330	1,840	100	105	390	3,280	5	165	800	225	4,835	875	190	0	35	55	230	5	1,495	875	605	10	125	15	45	335	3,570	2,120		35	920	1 300
Q1 2010	Feb.	20,180	2,835	85	75	420	2,775	0	175	745	230	4,560	595	210	5	30	55	250	5	1,260	795	410	20	55	10	20	270	2,330	1,975		20	740	1 165
	Jan.	18,445	1,660	100	65	405	3,005	5	190	650	175	3,530	955	215	0	35	50	275	25	1,430	805	390	10	50	15	55	275	2,230	1,840		5	835	1 190
	Dec.	21,050	2,665	85	85	385	2,510	5	160	890	175	4,240	655		0	35	60	240	250	1,340	1,450	905	10	45	30	70	345	2,455	1,755	0	5	1,095	1 200
Q4 2009	Nov.	22,985	2,445	100	80	410	2,945	5	175	960	215	4,125	1,865		5	25	55	250	280	1,565	1,315	695	5	70	15	65	395	2,400	2,235	5	65	1,210	1 345
	Oct.	23,995	2,425	75	95	360	3,105	5	205	1,135	290	4,640	1,305		20	55	30	520	160	1,655	1,465	890	15	50	0	80	485	2,325	2,355	5	100	1,520	1 305
	Sep.	22,425	1,835	70	85	380	3,135	5	195	1,585	265	3,990	1,080		10	75	55	475	145	1,425	1,435	966	10	75	10	105	420	2,185	2,155	0	70	1,630	1 225
Q3 2009	Aug.	20,690	1,700	55	80	315	2,920	5	225	495	175	3,610	590		5	30	45	430	205	1,145	1,280	2,075	5	120	10	60	440	2,385	2,140	10	20	1,810	1 200
	Jul.	22,320	1,705	60	105	225	3,095	5	220	1,085	240	4,070	1,420		10	25	45	480	145	1,265	1,345	1,565	10	75	30	95	365	2,045	2,370	5	0	1,765	1 275
	Jun.	21,575	1,535	75	95	205	2,470	0	245	1,665	270	3,920	1,515		0	20	40	310	155	1,325	1,295	1,310	25	105	5	70	375	1,880	2,455	5	5	1,545	1 180
Q2 2009	May.	20,260	1,435	55	115	300	2,355	0	230	1,715	215	3,235	2,395		0	55	25	350	180	1,110	1,225	520	10	70	10	60	310	1,590	2,450	0	5	1,510	1 060
	Apr.	21,400	1,460	50	135	215	2,360	0	240	1,680	255	3,950	2,280		0	30	35	350	200	1,340	1,200	470	5	70	15	40	340	1,565	2,930	0	0	1,270	1 195
		EU27 <sup>2)</sup>	BE	BG	cz	DK	DE	E	Ш	EL <sup>3)</sup>	ES	FR	F	сY	۲۷	Ľ	ΓΩ	Ĥ	MT <sup>3)</sup>	۶L	AT	٦	PT	RO	SI	SK	E	SE	UK	IS	_	NO	H

Source: Eurostat (migr asyappctzm)

Relative to population as of 1<sup>st</sup> of January 2010 (provisional data).
 EU-27 aggregate includes data for CV relating to applications instead of applicants from April to December 2009.
 EL, MT see country information notes.

eurostat	Data in	focus —	42/2010

res
figu
eq
pun
2
5
62
Ś
02
ıts,
car
ā
ap
Ē
syl
× a
Ň
ä
ole
Tab

		Q2 2009			Q3 2009			Q4 2009			Q1 2010				Q2 2010			
	Apr.	May.	Jun.	Jul.	Aug.	Sep.	Oct.	Nov.	Dec.	Jan.	Feb.	Mar.	Apr.	May.	Jun.	AprJun. 2010	Applicants per million inhabitants <sup>1)</sup>	Last 12 months
EU27																		
BE	066	985	1,045	1,210	1,275	1,550	1,915	2,060	2,355	1,240	2,480	1,520	1,155	1,260	1,325	3,735	345	19,345
BG																		
CZ	50	60	45	45	35	40	50	45	55	30	35	55	40	35	35	105	10	495
DK																		
DE	1,950	1,885	2,005	2,605	2,525	2,690	2,685	2,515	2,170	2,655	2,355	2,660	2,395	2,340	2,795	7,530	06	30,400
Ш	0	0	0	5	5	5	5	5	5	5	0	5	5	5	0	10	10	45
Ш	235	225	240	210	225	195	205	175	160	190	175	165	160	180	155	495	110	2,190
EL																		
ES										165	200	205	185	170	190	540	10	
FR	3,490	2,815	3,475	3,550	3,200	3,480	4,135	3,720	3,905	3,220	4,195	4,435	3,720	3,595	3,640	10,955	170	44,800
F	2,280	2,395	1,515	1,420	590	1,080	1,305	1,865	655	955	595	875	555	615	440	1,610	25	10,955
C										215	210	190	175	210	235	620	775	
LV	0	0	0	10	£	5	20	£	0	0	5	0	10	£	5	20	10	75
L	10	20	10	5	20	50	25	15	20	10	25	15	5	35	20	60	15	245
LU	••										•••	50	45	45	40	125	250	••
Ĥ																		
$MT^{2)}$	200	180	155	145	205	145	160	280	250	25	5	0	10	10	0	20	45	1,230
NL	1,230	1,020	1,215	1,170	1,030	1,325	1,570	1,465	1,230	1,300	1,155	1,345	950	750	890	2,590	155	14,185
АТ																		••
PL	405	445	1,250	1,490	1,970	920	805	620	745	310	330	315	285	285	290	860	20	8,355
РТ	5	10	25	10	5	10	15	5	10	10	20	10	10	15	15	40	5	130
RO																		
SI	10	10	5	30	10	10	0	10	30	10	5	10	0	20	15	35	15	160
SK										25	10	25	40	35	40	115	20	
H																		••
SE	1,500	1,545	1,835	2,020	2,360	2,150	2,280	2,360	2,465	2,225	2,330	3,565	2,150	1,870	1,910	5,935	635	27,690
UK	2,865	2,355	2,375	2,295	2,060	2,085	2,255	2,135	1,655	1,725	1,800	1,875	1,855	1,740	1,865	5,455	90	23,340
S																		
_																		
ON																		
СН	1,075	955	1,060	1,160	1,080	1,110	1,155	1,235	1,040	1,070	1,020	1,155	1,045	940	1,095	3,080	395	13,105

Source: Eurostat (migr\_asvappctzm)

1) Relative to population as of  $1^{st}$  of January 2010 (provisional data). 2) MT see country information notes.

During Q2 2010, nearly four out of ten Russian asylum applicants registered in the EU27 were minors aged below 14

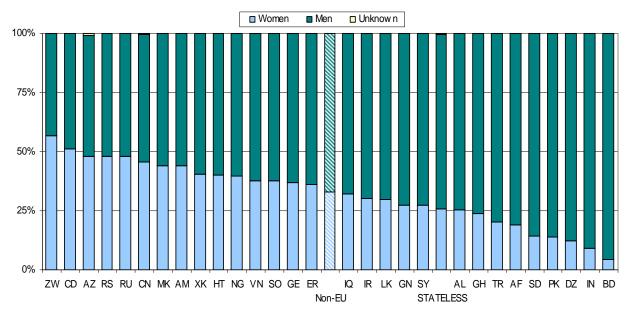
	Total (absolute		Distributio	n of age group	s as a share of	total (in %)	
	value)	0-13	14-17	18-34	35-64	65 and over	Unknown
Non-EU	54,345	18.2	6.6	53.9	20.3	0.8	0.3
Russia - (RU)	4,170	39.5	5.1	34.8	19.8	0.7	0.0
Afghanistan - (AF)	4,165	15.9	23.8	48.3	10.9	1.1	0.1
Iraq - (IQ)	3,400	22.3	6.6	50.0	19.8	1.2	0.0
Somalia - (SO)	3,290	17.4	11.6	55.4	13.9	1.6	0.1
Kosovo / UNSCR 1244 - (XK)	2,995	33.0	4.7	42.7	18.7	0.9	0.0
Iran - (IR)	2,035	10.7	4.0	58.8	24.8	1.0	0.7
Pakistan - (PK)	2,015	9.4	3.7	64.2	21.2	0.5	0.9
Georgia - (GE)	1,710	14.8	3.3	54.2	27.2	0.4	0.1
Serbia - (RS)	1,680	41.1	7.4	31.0	20.0	0.5	0.0
Bangladesh - (BD)	1,565	1.8	0.8	80.9	16.2	0.1	0.3
Nigeria - (NG)	1,555	14.3	5.3	63.6	15.8	0.3	0.8
Turkey - (TR)	1,410	10.9	2.1	70.0	16.4	0.4	0.3
Sri Lanka - (LK)	1,395	10.5	2.8	55.5	28.9	1.8	0.5
CD - (CD)	1,305	15.8	5.2	55.3	23.0	0.6	0.0
China - (CN)	1,305	6.2	2.4	56.7	33.6	0.0	1.1
Syrian Arab Republic - (SY)	1,135	21.7	5.0	56.7	15.5	1.0	0.1
Guinea - (GN)	990	9.2	8.0	72.5	10.2	0.1	0.0
Armenia - (AM)	975	21.2	4.3	41.4	31.1	1.8	0.1
Eritrea - (ER)	970	11.3	7.3	62.4	16.8	1.9	0.3
Algeria - (DZ)	830	7.4	5.8	65.5	20.9	0.2	0.2
Zimbabwe - (ZW)	805	15.8	4.2	45.3	31.3	0.4	3.0
India - (IN)	750	2.7	4.0	74.3	18.0	0.1	0.9
Haiti - (HT)	705	13.4	3.8	50.9	31.0	1.0	0.0
Vietnam - (VN)	635	8.1	8.2	65.2	18.0	0.0	0.5
MK <sup>1)</sup>	620	35.4	6.5	31.7	25.7	0.6	0.0
Sudan - (SD)	525	7.2	5.3	72.8	13.5	0.6	0.6
Albania - (AL)	515	10.3	3.3	69.3	16.5	0.4	0.2
Stateless	465	17.7	4.8	49.9	25.7	1.3	0.6
Azerbaijan - (AZ)	425	26.1	4.0	39.7	28.4	1.9	0.0
Ghana - (GH)	395	10.8	2.5	58.9	27.2	0.0	0.5

## Table 3: Age distribution of asylum seekers from the 30 main countries of citizenship, EU-27, 2nd quarter 2010 (in %)

1) MK - the former Yugoslav Republic of Macedonia

Source: Eurostat (migr\_asyappctzm)

# Figure 3: Gender distribution of asylum seekers from the 30 main countries of citizenship, EU-27, 2nd quarter 2010 (in %)



Source: Eurostat (migr\_asyappctzm)

### Table 4: Five main citizenships of asylum applicants, 2<sup>nd</sup> quarter 2010 (rounded figures)

BELGIUM	
Kosovo / UNSCR 1244	630
Russia	625
Iraq	440
Armenia	330
Afghanistan	285
Other	2,595
DENMARK	
Afghanistan	315
Syrian Arab Republic	220
Iran	105
Russia	75
Iraq	55
Other	315
IRELAND	105
Nigeria	105
China	65
Bangladesh	20
Nepal	20
Moldova	15
Other	270
Russia	1 160
Kussia Kosovo / UNSCR 1244	1,160 1,155
Bangladesh	955
CD	890
Sri Lanka	705
Other	7,320
LATVIA	.,020
Afghanistan	10
CD	5
-	*
Belarus Russia	*
Belarus	*
Belarus Russia	*
Belarus Russia Angola	*
Belarus Russia Angola Other HUNGARY Afghanistan	*
Belarus Russia Angola Other HUNGARY Afghanistan PS	* * *
Belarus Russia Angola Other HUNGARY Afghanistan PS Kosovo / UNSCR 1244	* * * 215 105 95
Belarus Russia Angola Other HUNGARY Afghanistan PS Kosovo / UNSCR 1244 Somalia	* * 215 105 95 25
Belarus Russia Angola Other HUNGARY Afghanistan PS Kosovo / UNSCR 1244 Somalia Georgia	* * * 215 105 95 25 20
Belarus Russia Angola Other HUNGARY Afghanistan PS Kosovo / UNSCR 1244 Somalia Georgia Other	* * 215 105 95 25
Belarus Russia Angola Other HUNGARY Afghanistan PS Kosovo / UNSCR 1244 Somalia Georgia Other AUSTRIA	* * * 215 105 95 25 20 185
Belarus Russia Angola Other HUNGARY Afghanistan PS Kosovo / UNSCR 1244 Somalia Georgia Other AUSTRIA Russia	* * 215 105 95 25 20 185 
Belarus Russia Angola Other HUNGARY Afghanistan PS Kosovo / UNSCR 1244 Somalia Georgia Other AUSTRIA Russia Afghanistan	* * 215 105 95 25 20 185 
Belarus Russia Angola Other HUNGARY Afghanistan PS Kosovo / UNSCR 1244 Somalia Georgia Other AUSTRIA Russia Afghanistan Kosovo / UNSCR 1244	* * * 215 105 95 20 185 535 370 150
Belarus Russia Angola Other HUNGARY Afghanistan PS Kosovo / UNSCR 1244 Somalia Georgia Other AUSTRIA Russia Afghanistan Kosovo / UNSCR 1244 Nigeria	* * * 215 105 95 25 20 185 535 370 150 150
Belarus Russia Angola Other HUNGARY Afghanistan PS Kosovo / UNSCR 1244 Somalia Georgia Other AUSTRIA Russia Afghanistan Kosovo / UNSCR 1244 Nigeria India	* * * 215 105 95 25 20 185 535 370 150 150 130
Belarus Russia Angola Other HUNGARY Afghanistan PS Kosovo / UNSCR 1244 Somalia Georgia Other AUSTRIA Russia Afghanistan Kosovo / UNSCR 1244 Nigeria India Other	* * * 215 105 95 25 20 185 535 370 150 150
Belarus Russia Angola Other HUNGARY Afghanistan PS Kosovo / UNSCR 1244 Somalia Georgia Other AUSTRIA Russia Afghanistan Kosovo / UNSCR 1244 Nigeria India Other ROMANIA	* * * 215 105 95 25 20 185 535 370 150 150 130 1,250
Belarus Russia Angola Other HUNGARY Afghanistan PS Kosovo / UNSCR 1244 Somalia Georgia Other AUSTRIA Russia Afghanistan Kosovo / UNSCR 1244 Nigeria India Other ROMANIA Myanmar	* * * 215 215 95 25 20 185 535 370 150 150 130 1,250 40
Belarus Russia Angola Other HUNGARY Afghanistan PS Kosovo / UNSCR 1244 Somalia Georgia Other AUSTRIA Russia Afghanistan Kosovo / UNSCR 1244 Nigeria India Other ROMANIA Myanmar Turkey	* * * 215 105 95 25 20 185 535 370 150 130 130 1,250 40 25
Belarus Russia Angola Other HUNGARY Afghanistan PS Kosovo / UNSCR 1244 Somalia Georgia Other AUSTRIA Russia Afghanistan Kosovo / UNSCR 1244 Nigeria India Other ROMANIA Myanmar Turkey China	* * * 215 105 95 25 20 185 535 370 150 130 1,250 40 25 25
Belarus Russia Angola Other HUNGARY Afghanistan PS Kosovo / UNSCR 1244 Somalia Georgia Other AUSTRIA Russia Afghanistan Kosovo / UNSCR 1244 Nigeria India Other ROMANIA Myanmar Turkey China Moldova	* * * 215 105 95 225 20 185 535 370 150 150 130 1,250 40 25 25
Belarus Russia Angola Other HUNGARY Afghanistan PS Kosovo / UNSCR 1244 Somalia Georgia Other AUSTRIA Russia Afghanistan Kosovo / UNSCR 1244 Nigeria India Other ROMANIA Myanmar Turkey China Moldova Afghanistan	* * * 215 105 95 25 20 185 535 370 150 150 130 1,250 40 25 25 25 20 20 20 25 20 20 20 20 20 20 20 20 20 20 20 20 20
Belarus Russia Angola Other HUNGARY  Afghanistan PS Kosovo / UNSCR 1244 Somalia Georgia Other  AUSTRIA  Russia Afghanistan Kosovo / UNSCR 1244 Nigeria India Other ROMANIA  Myanmar Turkey China Moldova Afghanistan Other	* * * 215 105 95 225 20 185 535 370 150 150 130 1,250 40 25 25
Belarus Russia Angola Other HUNGARY  Afghanistan PS Kosovo / UNSCR 1244 Somalia Georgia Other AUSTRIA Russia Afghanistan Kosovo / UNSCR 1244 Nigeria India Other ROMANIA Myanmar Turkey China Moldova Afghanistan Other FINLAND	* * * 215 95 25 20 185 535 370 150 150 130 1,250 40 25 25 25 20 120
Belarus         Russia         Angola         Other         HUNGARY         Afghanistan         PS         Kosovo / UNSCR 1244         Somalia         Georgia         Other         Alghanistan         Kosovo / UNSCR 1244         Somalia         Georgia         Other         Austria         Afghanistan         Kosovo / UNSCR 1244         Nigeria         India         Other         ROMANIA         Myanmar         Turkey         China         Moldova         Afghanistan         Other         FINLAND         Somalia	* * * 215 105 95 20 185 370 150 150 130 1,250 40 25 25 20 120 115
Belarus         Russia         Angola         Other         HUNGARY         Afghanistan         PS         Kosovo / UNSCR 1244         Somalia         Georgia         Other         AUSTRIA         Russia         Afghanistan         Kosovo / UNSCR 1244         Nigeria         India         Other         Russia         Afghanistan         Kosovo / UNSCR 1244         Nigeria         India         Other         ROMANIA         Myanmar         Turkey         China         Moldova         Afghanistan         Other         FINLAND         Somalia         Iraq	* * * 215 95 25 20 185 535 370 150 150 150 150 150 150 150 25 25 25 25 25 20 20 120 115 85
Belarus         Russia         Angola         Other         HUNGARY         Afghanistan         PS         Kosovo / UNSCR 1244         Somalia         Georgia         Other         Aussia         Afghanistan         Kosovo / UNSCR 1244         Nigeria         India         Other         Russia         Myanmar         Turkey         China         Moldova         Afghanistan         Other         Romania         Iraq         Serbia	* * * 215 105 25 20 185 535 370 150 150 150 130 1,250 40 25 25 25 20 120 115 85 55
Belarus         Russia         Angola         Other         HUNGARY         Afghanistan         PS         Kosovo / UNSCR 1244         Somalia         Georgia         Other         Aussia         Afghanistan         Kosovo / UNSCR 1244         Nigeria         India         Other         ROMANIA         Myanmar         Turkey         China         Moldova         Afghanistan         Other         Romania         Other	* * * 215 105 95 225 20 185 535 370 150 130 130 130 130 130 130 130 130 130 13
Belarus         Russia         Angola         Other         HUNGARY         Afghanistan         PS         Kosovo / UNSCR 1244         Somalia         Georgia         Other         Aussia         Afghanistan         Kosovo / UNSCR 1244         Nigeria         India         Other         Russia         Myanmar         Turkey         China         Moldova         Afghanistan         Other         Romania         Iraq         Serbia	* * * 215 105 25 20 185 535 370 150 150 150 130 1,250 40 25 25 25 20 120 115 85 55

BULGARIA	
Iraq	95
Iran	15
Afghanistan Stateless	15 15
Armenia	10
Other	60
GERMANY	
Iraq	1,190
Afghanistan	1,145
Iran Serbia	615 575
Kosovo / UNSCR 1244	575 510
Other	4,735
GREECE	
Pakistan	600
Georgia	300
Bangladesh Albania	275 250
China	130
Other	950
ITALY	
Nigeria	255
Pakistan Turkey	145 135
Afghanistan	135
Ghana	85
Other	865
LITHUANIA	
Georgia	25
Russia Armenia	25 10
Afghanistan	10
Belarus	5
Other	15
MALTA	
Eritrea Libyan Arab Jamahiriya	5 5
Nigeria	*
Turkey	*
Ivory Coast	*
Other	10
POLAND Russia	1,025
Georgia	340
Armenia	20
Afghanistan	15
Belarus	10
Other	105
SLOVENIA Bosnia and Herzegovina	10
Serbia	10
Kosovo / UNSCR 1244	-
	5
Turkey	5
Turkey Croatia	5 *
Turkey Croatia Other	5
Turkey Croatia Other SWEDEN	5 * 20
Turkey Croatia Other	5 *
Turkey Croatia Other SwEDEN Somalia Iraq Serbia	5 * 20 1,495 480 455
Turkey Croatia Other Somalia Iraq Serbia Afghanistan	5 * 20 1,495 480 455 405
Turkey Croatia Other Somalia Iraq Serbia Afghanistan Kosovo / UNSCR 1244	5 * 20 1,495 480 455 405 300
Turkey Croatia Other Somalia Iraq Serbia Afghanistan Kosovo / UNSCR 1244 Other	5 * 20 1,495 480 455 405
Turkey Croatia Other Somalia Iraq Serbia Afghanistan Kosovo / UNSCR 1244	5 * 20 1,495 480 455 405 300 2,810
Turkey Croatia Other Somalia Iraq Serbia Afghanistan Kosovo / UNSCR 1244 Other EU-27	5 * 20 1,495 480 455 405 300
Turkey Croatia Other Somalia Iraq Serbia Afghanistan Kosovo / UNSCR 1244 Other EU-27 Russia	5 * 20 1,495 480 455 405 300 2,810 4,170
Turkey Croatia Other Somalia Iraq Serbia Afghanistan Kosovo / UNSCR 1244 Other EU-27 Russia Afghanistan Iraq Somalia	5 * 20 1,495 480 455 405 300 2,810 4,170 4,165 3,400 3,290
Turkey Croatia Other Somalia Iraq Serbia Afghanistan Kosovo / UNSCR 1244 Other EU-27 Russia Afghanistan Iraq Somalia Kosovo / UNSCR 1244	5 * 20 1,495 480 455 405 300 2,810 4,170 4,165 3,400 3,290 2,995
Turkey Croatia Other Somalia Iraq Serbia Afghanistan Kosovo / UNSCR 1244 Other EU-27 Russia Afghanistan Iraq Somalia	5 * 20 1,495 480 455 405 300 2,810 4,170 4,165 3,400 3,290

CZECH REPUBLIC	35
Mongolia	25
Turkey	25
Belarus	15
Kazakhstan	15
Other	110
ESTONIA	
Afghanistan Russia	5 5
Sri Lanka	5
Belarus	*
Gambia	*
Other	*
SPAIN	45
Guinea Cameroon	45 45
Nigeria	40
Algeria	35
Colombia	35
Other	380
CYPRUS	
Egypt India	75 65
Iraq	55
Nepal	40
Nigeria	35
Other	350
LUXEMBOURG	
Iraq Algeria	25 20
Kosovo / UNSCR 1244	15
Syrian Arab Republic	15
Turkey	5
Other	55
NETHERLANDS Somalia	760
Iraq	490
Afghanistan	280
Iran	175
Armenia	105
Other PORTUGAL	1,280
Guinea	20
Angola	5
Nigeria	5
MK	*
Guinea-Bissau	*
Other SLOVAK REPUBLIC	10
Russia	30
Pakistan	15
Afghanistan	15
Georgia	15
Moldova Other	15 85
	60
Zimbabwe	760
Pakistan	545
Afghanistan	510
Iran Sri Lanka	450
Sri Lanka Other	370 3,290
Ould	3,290

LIECHTENSTEIN		NORWAY	•	SI	WITZERLAND
Russia	10	Eritrea	325	Nigeria	420
Belarus	*	Somalia	235	Eritrea	400
Uzbekistan	*	Afghanistan	185	Serbia	280
Cameroon	*	Russia	135	Sri Lanka	230
Somalia	*	Ethiopia	115	Georgia	175
Other	0	Other	960	Other	2,005

Notes:

<sup>++</sup> – represents 2 or fewer applicants recorded in the reference period

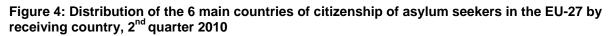
CD – Congo, the Democratic Republic of the; MK – the former Yugoslav Republic of Macedonia; PS – Palestinian territory occupied

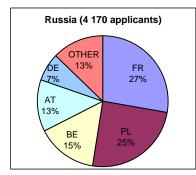
After a peak in Q1 2010, the number of applicants from Serbia has halved in Q2 2010

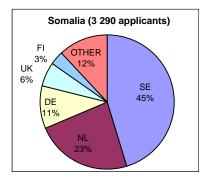
Table 5: Ten main citizenships of asylum seekers in the EU-27 by number of applicants, 4<sup>th</sup> quarter 2009 – 2<sup>nd</sup> quarter 2010 (rounded figures)

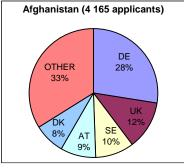
	Q2 2010	Q1 2010		Q4 2009	
	Number of applicants	Number of applicants	Rank	Number of applicants	Rank
Russia	4,170	4,395	(2)	6,320	(1)
Afghanistan	4,165	5,365	(1)	5,990	(2)
Iraq	3,400	4,030	(3)	4,545	(4)
Somalia	3,290	3,625	(4)	4,900	(3)
Kosovo / UNSCR 1244	2,995	3,200	(6)	4,160	(5)
Iran	2,035	2,295	(7)	2,505	(6)
Pakistan	2,015	1,690	(10)	2,115	(9)
Georgia	1,710	1,905	(8)	2,355	(8)
Serbia	1,680	3,260	(5)	1,320	(16)
Bangladesh	1,565	1,215	(19)	1,115	(20)
Other	27,315	29,970	(-)	32,700	(-)

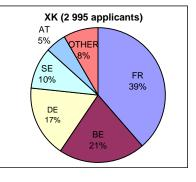
1) EU-27 aggregate includes CY data relating to applications from October to December 2009. Source: Eurostat (migr\_asyappctzm)

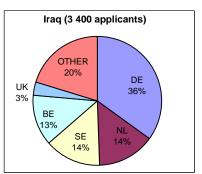




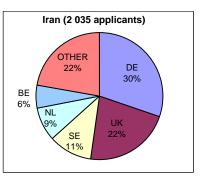








Source: Eurostat (migr\_asyappctzm)



Source: Eurostat (migr\_asyappctzm)

Note: XK – Kosovo / UNSCR 1244

One out of four decisions issued at the first instance during Q2 2010 in the EU27 was positive

#### Table 6: First instance decisions by citizenship in selected Member States<sup>1)</sup>, 2<sup>nd</sup> quarter 2010 (rounded figures)

_			BELC	GIUM							FRA	NCE			
Refugee st	atus	Subsidiary protection		Humanitarian reasons		Rejection	ns	Refugee st	tatus	Subsidia protectio	,	Humanitari reasons	an	Rejectio	ins
Guinea	75	Iraq	90	Not applicable		Russia	440	Sri Lanka	165	Mali	110	Not applica	ble	ХК	870
Afghanistan	70	Afghanistan	45			Afghanistan	300	Russia	90	Guinea	20			Armenia	675
Iraq	55	Somalia	10			XK	275	Eritrea	60	Ivory Coast	20			Bangladesh	565
Other	305	Other	10			Other	1,850	Other	690	Other	90			Other	6,020
		NE	THEF	RLANDS		•					GERM	MANY			
Refugee st	atus	Subsidiary protection		Humanitarian reasons		Rejection	ns	Refugee st	tatus	Subsidia protectio	,	Humanitari reasons	an	Rejectio	ins
Iran	35	Somalia	430	Somalia 3	355	Somalia	615	Iraq	835	Afghanistan	110	Afghanistan	455	Afghanistan	755
Iraq	25	Iraq	195	Iraq	110	Georgia	330	Iran	340	Somalia	20	Xĸ	20	Iraq	695
Somalia	20	Afghanistan	90	Myanmar	40	Iraq	285	Afghanistan	150	Eritrea	15	Iraq	20	ХК	605
Other	95	Other	255	Other	190	Other	1,370	Other	705	Other	50	Other	145	Other	5,685
_			SWE	DEN						UN	IITED P	KINGDOM			
Refugee st	atus	Subsidiary protection		Humanitarian reasons		Rejection	ns	Refugee st	tatus	Subsidia protectio	,	Humanitari reasons	an	Rejectio	ns
Iraq	125	Somalia	1,135	Afghanistan	40	Serbia	805	Zimbabwe	165	Afghanistan	185	Gambia	10	Pakistan	595
Somalia	80	Afghanistan	180	Stateless	25	Somalia	450	Iran	130	Zimbabwe	70	Iran	5	Zimbabwe	520
Iran	50	Eritrea	150	Iraq	15	Iraq	285	Eritrea	120	Iraq	30	Iraq	5	Iran	490
Other	165	Other	110	Other	75	Other	2,785	Other	610	Other	215	Other	15	Other	3,680
		0.	THER	EUMS		•					EU	-27			
Refugee st	atus	Subsidiary protection		Humanitarian reasons		Rejection	ns	Refugee st	tatus	Subsidia protectio		Humanitari reasons	an	Rejectio	ins
Russia	225	Afghanistan	440	Afghanistan	55	Russia	1,355	Iraq	1,180	Somalia	1,880	Afghanistan	570	Russia	2,960
Afghanistan		Iraq		Nigeria	50	Nigeria	920	Iran	755	Afghanistan		Somalia	380	Afghanistan	2,725
SY	140	Somalia		Russia		Georgia	825	Afghanistan	500	Iraq	730	Iraq		хк	2,380
Other	820	Other	455	Other 3		Other	6.695	Other		Other		Other		Other	32,670

1) Countries selected here are those with the highest number of first instance decisions. Notes: SY – Syrian Arab Republic; XK – Kosovo / UNSCR 1244.

#### Table 7: First instance decisions by outcome, 2<sup>nd</sup> quarter 2010 (rounded figures)

	Total decisions	Total positive decisions	Refugee status	Subsidiary protection	Humanitarian reasons	Rejected
EU-27	54,435	13,695	6,505	5,150	2,040	40,735
Belgium	3,525	660	505	155	-	2,865
Bulgaria	120	35	5	30	-	85
Czech Republic	115	50	25	15	5	65
Denmark	855	430	195	175	60	425
Germany	10,600	2,860	2,030	190	640	7,740
Estonia	10	5	5	*	-	5
Ireland	425	*	*	0	-	425
Greece	1,145	20	5	5	5	1,125
Spain	670	90	60	30	*	585
France	9,380	1,255	1,010	245	-	8,130
Italy <sup>1)</sup>	2,720	1,010	420	310	280	1,710
Cyprus	615	130	5	125	5	485
Latvia	15	10	0	10	-	5
Lithuania	30	10	*	5	-	25
Luxembourg	75	10	10	0	-	65
Hungary	220	60	25	20	20	155
Malta	30	25	15	10	*	10
Netherlands	4,430	1,835	175	965	690	2,595
Austria	3,495	860	495	365	-	2,635
Poland	1,275	140	25	60	60	1,130
Portugal	30	10	5	5	-	20
Romania	45	5	*	*	0	40
Slovenia	25	10	10	*	-	15
Slovakia	25	15	5	10	5	10
Finland	1,240	450	45	335	75	790
Sweden	6,470	2,145	415	1,575	155	4,325
United Kingdom	6,845	1,560	1,020	505	35	5,285
Iceland	:	:	:	:	:	:
Liechtenstein	30	*	*	-	0	30
Norway	3,735	1,370	615	550	205	2,365
Switzerland	5,950	2,310	960	400	950	3,645


1) See country information notes.

'-' - not applicable
 '\*' - represents 2 or fewer first instance decisions recorded in the reference period

Source: Eurostat (migr\_asydcfstq)

Source: Eurostat (migr\_asydcfstq)

Almost seven out of ten applicants from Somalia obtained protection at the first instance in the EU27 during Q2 2010



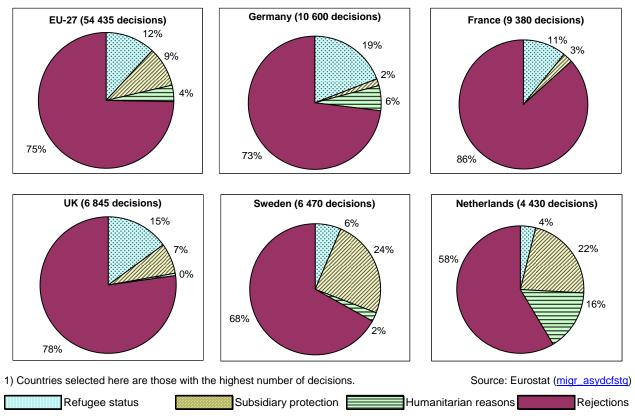
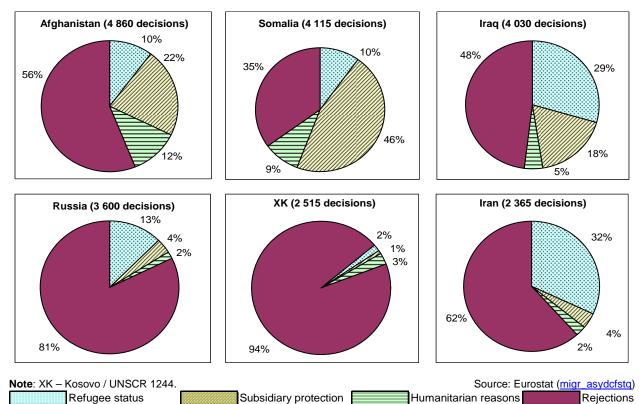


Figure 6: First instance decisions in EU-27 for the main countries of citizenship by outcome, 2<sup>nd</sup> quarter 2010



42/2010 — Data in focus eurostat

#### DATA SOURCES

The data used for this publication are provided to Eurostat by the Ministries of Interior, Justice or immigration agencies of the Member States. Data are based entirely on relevant administrative sources. Apart from statistics on new asylum applicants, these data are supplied by Member States according to the provisions of Article 4 of the <u>Regulation (EC)</u> 862/2007 of 11 July 2007 on Community statistics on migration and international protection.

All data presented in this publication are rounded to the nearest 5.

All data presented in this publication are provisional (except as otherwise stated) and may be a subject to change.

#### DEFINITIONS AND COVERAGE

'Asylum applicant' means a person having submitted an application for international protection or having been included in such application as a family member during the reference period. 'Application for international protection' means an application for international protection as defined in Art.2(g) of Council Directive 2004/83/EC, i.e. including requests for refugee status or for subsidiary protection status, irrespective of whether the application was lodged on arrival at border, or from inside the country, and irrespective of whether the person entered the territory legally (e.g. as a tourist) or illegally. In deciding when to regard an asylum application as having been lodged, the principles expressed in Article 4(1) of Council Regulation 2003/343/EC should be applied, i.e. 'An application for asylum shall be deemed to have been lodged once a form submitted by the applicant for asylum or a report prepared by the authorities has reached the competent authorities of the Member State concerned. Where an application is not made in writing, the time elapsing between the statement of intention and the preparation of a report should be as short as possible'. Applications submitted by persons who are subsequently found to be a subject of a Dublin procedure (Council Regulation (EC) No 343/2003) are included in the number of asylum applications. Within the same reference period every person being a subject of asylum application is counted only once, therefore repeat applications are not recorded if the first application has been lodged in the same reference period. However, such a repeat application will be recorded if lodged in a different reference month. It means that the aggregation of the monthly figures may overestimate the number of persons applying for international protection within the aggregated period (quarter or vear).

In some Member States (e.g. IT, MT) due to restrictions of the asylum procedure (e.g. time limits for lodging repeat application) repeat applications may be very rare. Therefore the number of new asylum applicants may equal or almost equal the number of asylum applicants.

The number of asylum applicants and the number of first instance decisions during the same reference period differs. This is due to the time lag between the date of asylum application and the date of the decision on asylum application. The duration of this time lag may vary considerably depending on the national asylum procedure and the administrative workload. Asylum application lodged in one reference period may therefore result in a decision in a later period, while some asylum decisions reported for that period may relate to the applications lodged in previous reference periods.

**'New asylum applicant'** means a person having submitted an application for international protection for the first time. Applications submitted by persons who are subsequently found to be a subject of a Dublin procedure are included in the statistics on new asylum applicants if such persons are also a subject of first asylum application. All Member States are requested to supply these data but their provision is voluntary. As persons are counted once only, statistics on new asylum applicants may be used for preparation of annual aggregates.

Person being a subject of **'a pending application'** means a person who is the subject of application for international protection under consideration by the responsible national authority at the end of the reference period. It includes the number of persons with pending applications at all instances of the administrative and/or judicial procedure.

**'Rejected applicant'** means a person covered by a first instance decision rejecting an application for international protection, including decisions considering applications as inadmissible or as unfounded and decisions under priority and accelerated procedures, taken by administrative or judicial bodies during the reference period.

**'Person granted refugee status at first instance'** means a person covered by a first instance decision granting refugee status, taken by administrative or judicial bodies during the reference period. Refugee status means status as defined in Art.2(d) of <u>Directive 2004/83/EC</u> within the meaning of Art.1 of the Geneva Convention relating to the Status of Refugees of 28 July 1951, as amended by the New York Protocol of 31 January 1967. According to the Art.2(c) of that Directive refugee means a third country national who, owing to a well-founded fear of being persecuted for reasons of race, religion, nationality, political opinion or membership of a particular social group, is outside the country of nationality and is unable or, owing to such fear, is unwilling to avail himself or herself of the protection of that country, or a stateless person, who, being outside of the country of former habitual residence for the same reasons as mentioned above, is unable or, owing to such fear, unwilling to return to it.

**'Person granted subsidiary protection status at first instance'** means a person covered by a first instance decision granting subsidiary protection status, taken by administrative or judicial bodies during the reference period. Subsidiary protection status means status as defined in Art.2(f) of <u>Directive 2004/83/EC</u>. According to the Art.2(e) of that Directive a person eligible for subsidiary protection means a third country national or a stateless person who does not qualify as a refugee but in respect of whom substantial grounds have been shown for believing that the person concerned, if returned to his or her country of origin, or in the case of a stateless person, to his or her country of

former habitual residence, would face a real risk of suffering serious harm and is unable, or, owing to such risk, unwilling to avail himself or herself of the protection of that country.

'Person granted authorisation to stay for humanitarian reasons at first instance' means a person covered by another first instance decision granting authorisation to stay for humanitarian reasons under national law concerning international protection, taken by administrative or judicial bodies during the reference period. It includes persons who are not eligible for international protection as currently defined law but are nonetheless protected against removal under the obligations that are imposed on all Member States by international refugee or human rights instruments or on the basis of principles flowing from such instruments. Examples of such categories include persons who are not removable on ill health grounds and unaccompanied minors.

**'Dublin procedure'** means a procedure according to the <u>Council Regulation (EC) No 343/2003</u>, establishing the criteria and mechanisms for determining the Member State responsible for examining an asylum application lodged in one of the Member States by a third-country national.

#### COUNTRY INFORMATION

Until December 2009, statistics on asylum applications in **Cyprus** related to the number of administrative cases instead of individuals. This may result in underestimation of the actual number of applications, as one administrative case may cover several family members being a subject of this application.

Following the enforcement of the new asylum law in **Greece**, the examination of asylum applications has been decentralised to regional alien departments. The lower figure reported in August 2009 results from a transitional period inherent to this procedural change.

Due to a technical error, the registered age of accompanied minors for application and decision statistics in **Italy** was the age of the principal applicant (e.g. father or mother) until February 2010 (included). This leads to an underestimation of the share of minor asylum applicants.

The number of rejections at first instance in **Italy** includes a number of recommendations to issue an authorization to stay for humanitarian reasons. These recommendations are issued by the National Asylum Commission to the Police. Such recommendation does not guarantee the grant of an authorization to stay for humanitarian reason, and therefore the number of first instance rejections is overestimated. Indeed, some individuals might be counted twice under the same reference period: first as a person rejected and recommended for an authorisation to stay for humanitarian reasons and subsequently as a person granted an authorisation to stay for humanitarian reasons.

According to the **Maltese** authorities, the drop in the number of asylum applicants results from the decreasing number of boats arriving from Libya.

#### ABBREVIATIONS

Belgium (BE), Bulgaria (BG), Czech Republic (CZ), Denmark (DK), Germany (DE), Estonia (EE), Ireland (IE), Greece (EL), Spain (ES), France (FR), Italy (IT), Cyprus (CY), Latvia (LV), Lithuania (LT), Luxembourg (LU), Hungary (HU), Malta (MT), the Netherlands (NL), Austria (AT), Poland (PL), Portugal (PT), Romania (RO), Slovenia (SI), Slovakia (SK), Finland (FI), Sweden (SE), the United Kingdom (UK), Iceland (IS), Lichtenstein (LI), Norway (NO) and Switzerland (CH).

#### EU ASYLUM POLICY

The Directorate-General for Home Affairs (DG HOME) is responsible for developing EU policies on asylum. For more information please see:

http://ec.europa.eu/dgs/home-affairs/index\_en.htm

### **Further information**

#### **European Statistical Data Support:**

Contact details for this support network can be found on our Internet site: http://ec.europa.eu/eurostat/

#### Data

Data on "Population and Social conditions, Asylum": <u>http://epp.eurostat.ec.europa.eu/portal/page/portal/population/data/database</u> (Select "International Migration and asylum" and "Asylum") More information about "Population and social conditions": <u>http://epp.eurostat.ec.europa.eu/portal/page/portal/population/introduction</u>

#### **European Statistical Data Support:**

Contact details for this support network can be found on our Internet site:

http://ec.europa.eu/eurostat/

Manuscript completed on: 07.10.2010 Data extracted on: 27.10.2010 ISSN 1977-0340 Catalogue number: KS-QA-10-042-EN-N © European Union, 2010